Pines & Needles Newsletter of the Monterey Peninsula Quilters Guild



February
General Meeting
Zoom Only

February 5, 2024 Monday @ 6:30 PM

Speaker: David Owen Hastings Lecture:

Exploring Nature with Paper & Stitch

MPQG Calendar

..............

- February 5th @ 6:30 PM General Meeting-Zoom Only Speaker: *David Owen Hastings* Lecture: Exploring Nature with Paper & Stitch
- March 4th @ 6:30 PM
 General Meeting
 In-Person and Zoom
 Speaker: *Irene Roderick*Lecture: Dancing with the Wall
- March 30th Workshop

 Zoom Only 9:00 AM 3:00 PM

 Workshop: Inspired by Art

 with David Owen Hastings
- April 1st @ 6:30 PM General Meeting
 - In-Person and Zoom
 - Speaker: Nancy Baker
 - Lecture: More Than Golden: California Quilting Firsts
- May ~ No Guild Meeting See you at the Quilt Show

Zoom Meeting — 6:30 PM February 5, 2024 – Zoom Only


David Owen Hastings Exploring Nature with Paper & Stitch

avid Owen Hastings has been creating and showing his stitched paper artwork in galleries for over 20 years. His artwork speaks to those who love organic processes and the beauty of nature, color, and texture. In this lecture he will share examples of where his inspiration comes from and what his creative process is. He will talk about how quilters can find inspiration in the world around us and how his journey as a maker has taken him from gallery artist into the world of modern quilting.



David Owen Hastings

Chris Beach and Susan Stoney, Programs Co-Chairs rabbitbeach2000@gmail.com / sgstoney@gmail.com







Photos provided by David Owen Hastings

President's Letter - February 2024

had the delightful opportunity to participate in *Kristie Naranjo*'s **Scrappy Appliqué** class over the weekend. As one of the participants stated, "You can't go

wrong with an MPQG workshop!" Kristy was a terrific teacher with many useful tips about collage quilting and finishing. But mostly, I appreciated her advice to avoid over-thinking it, giving us a break from perfectionism. Possibly the best part was sharing a Saturday with such a talented, creative, and fun bunch of women.

QuiltCon In Raleigh, NC, presented by the *Modern Quilt Guild*, is coming up this month. Several of our members entered and some are traveling to North Carolina to soak in the beauty. See page 5 for a list of upcoming quilt shows.

And speaking of quilt shows, ours is just around the corner, and we are busy preparing for another amazing event. It takes a team effort to put together such an outstanding showcase of talent and creativity. We are grateful to our community for their support and look forward to another successful quilt show! Please read

about the very important deadlines for our show on page 8.

Speaking of our community, I know I'm not the only one to be very grateful that we have local opportunities to purchase fabric! Recently I realized that the background I planned on for a UFO project wasn't going to work. All I had to do was hop on my bike and ride to *Back*

Porch Fabrics where I found my background fabric and had some lovely social time. On the way home, I stopped by slowfiber and found a cool piece of wool to make another sea lion pincushion. (I'll show it off when I finish it.) So please, read this newsletter to the end and take a moment to appreciate our vendors.

Joan Costello, President beachbreak1250@gmail.com

Membership News



Welcome to our two newest members:

** Cory Jo Allen Seaside*

Angie Landrum Marina

Happy Valentines Day and if anybody asks, quilting is your love language!

Karen Shaffer - Membership Chair



A good day to express your affection to those who are special to you. Share the love.

UFO Show & Tell

e have 25 members participating in our UFO Challenge striving to finish 393

UFOs! These cold winter days are just the incentive we need to finish those projects. So far, 43 have been finished. Please send photos of your finished UFOs to Kathrin Brown and me to be included in the monthly Zoom Show and Tell.

At our January Zoom meeting, more UFOs were shared by members during Show and Tell. Carole Anne Inceoglu won a \$20 gift certificate to Family Threads in San Juan Bautista. Congratulations, Carole

Anne! In February, we will give away a \$20 gift certificate to Back Porch Fabrics in Pacific Grove. There are more UFO photos on the next page.

Laura Lawrence **Activities Coordinator** lauramlawrence@gmail.com



Clockwise from above: "Beatles Quilt" by Joan Costello; Chris Beach with two quilts; "Mystery Quilt" by Cheryl Murphy; "Starry Charms" by Laura Lawrence; "Kimono" quilt by Marcia Olsen for Lahaina fire victims; "Only One" by Marcia Givvin.

Quilt photos provided by the makers.









Copyright Notice: © All quilts originally designed by the maker are the intellectual property of that maker and may not be reproduced without permission.







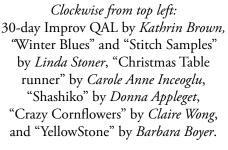
UFO Show & Tell - continued











Quilt photos provided by the makers.







Copyright Notice: © All quilts originally designed by the maker are the intellectual property of the maker and may not be reproduced without permission.

Community Outreach

ommunity Quilting is a legacy our guild members continue to craft for the generations in our community. This act of making and giving offers a connection with a long life span from infants receiving our NICU and tummy time quilts, CASA quilts that will become part of the stories of our next generations and a variety of beautiful comfort quilts for those in a world where so much is fleeting. Our Guild's Community Outreach continues to send a message of warmth, safety and love.

After taking a brief holiday pause from making and delivering lots of quilts & heart/port pillows we are making preparations for 2024 and are excited for our return to inperson meetings in March. Currently, our primary needs for upcoming deliveries to our various recipients are listed below:







NICU Questions and Answers:

Q: Can I heavily quilt a NICU quilt?

A: Yes, for the overlay quilts 45" x 45". No for the small 20" x 24". If densely quilted, they are not as soft as they need to be. Machine quilting such as stitch in the ditch or some other spaced quilting is best.

Q: Does an overlay quilt have to be 45 "x 45"? A: It seems that fabric widths are shrinking; 43 inches and even 42 inches wide are now the norm. We understand that you don't want to add a 2" or 3" inch border, so we are accepting quilts that are a few inches short.



Dialysis Quilts 42" x 60"

CASA Teen Quilts 42" x 60" especially for boys

Tummy Time at least 36" square but can be slightly larger or rectangular



Heart pillows photo by: Carole Brower

Marcia Givven marciagivvin@gmail.com

Heart & Port Pillows

Carole Brower browers11@comcast.net

₩ Wheelchair Lap Quilts 32" x 42"

Many of the larger quilt tops (many in larger twin sizes) are in the queue for batting and longarm quilting with binding added to complete a finishing kit. So, if you're interested in perfecting or experimenting with quilting, we have a kit for you. Please reach out to us with questions or to arrange pickup of finished items to our recipients prior to our March in-person meeting.

Carole Brower, Community Outreach Coordinator browers11@comcast.net

Pajaro Valley Quilt Association 2024 Show

February 24 & 25, 2024

Santa Cruz County Fairgrounds

2601 East Lake Avenue, Watsonville, CA 95076 Saturday, February 24th 10:00 am to 5:00 PM & Sunday, February 25th 10:00 am to 4:00 PM



Attractions include:

- 300 Quilts on Display and Wearable Arts
- Featured Speaker, Karen Foster, Modern Quilts on Saturday at 2:00 PM
 - Live Quilt Auction on Sunday at 12:30 PM
 - Ongoing Demonstrations, Bed Turning, Mini Fashion Show
 - Special Exhibit "Pandemic Flotsam Quilts" by Jenny Hurth made with Pandemic wear found on the streets
 - Many Vendors Door Prizes
 - Bargain Garden/Flea Market

Admission: \$15 good for both days. Kids under 12 Free

Ample Free Parking and Shuttle Lunch and Snacks for Purchase For more Information Visit: www.pvga.org



Upcoming Quilt Show Dates

- February 22-25, 2024 QuiltCon, Raleigh, North Carolina https://quiltcon.com/show-details/
- February 24-26, 2024 Pajaro Valley Quilt Association Annual Quilt Show A Galaxy of Quilts www.PVQA.org
- March 23-24, 2024 Voices in Cloth ebhq.org/VIC
- April 6-7, 2024 Guild of Quilters of Contra Costa County 2024 Annual Quilt Show https://www.gqccc.org/
- May 3, 4, & 5, 2024 Monterey Peninsula Quilters Guild Annual Quilt Show https://www.mpqg.org/quiltshow
- May 31, June 1-2, 2024 Central Coast Quilt Shop Tour QuiltShopsOfTheCentralCoast.com
- October 5-6, 2024 Coastal Quilters Harvest of Colors Quilt Show Coastal Quilters.org

The newsletter needs someone to actively look for upcoming events and report them.

Would you like to help? Please apply! Thanks.

March 30, 2024 Zoom Workshop

David Owen Hastings - Inspired By Art

March 30, 2024 ~ 9:00 AM - 3:00 PM

tarting with a favorite work of art, develop your own unique modern quilt design. Be inspired by shapes, colors, structure, or the feeling you get from that art. Then design a block or whole quilt with an eye on modern minimalism. This workshop is now open for enrollment.





Photo provided by David Owen Hastings



David Owen Hastings

Cost: \$57 for Members

Registration online at: www.MPOG.org/workshop

Find out more about *David* at: www.davidowenhastings.com

If you have any questions regarding workshops, please contact:

Susan Stoney (sgstoney@gmail.com) or Chris Beach (rabbitbeach2000@gmail.com)

Chris Beach and Susan Stoney, Programs Co-Chairs

Upcoming Programs					
February 5	6:30 РМ	Speaker	David Owen Hastings davidowenhastings.com	Exploring Nature with Paper + Stitch	Zoom Only
March 4	6:30 PM	Speaker	Irene Roderick ireneroderick.com	Dancing with the Wall	In-person and Zoom
March 30	9:00 AM - 3:00 PM	Workshop	David Owen Hastings davidowenhastings.com	Inspired by Art	Zoom Only
April 1	6:30 PM	Speaker	Nancy Bavor Certified Quilted Textiles Appraiser, Lecturer, and Curator https://www.quiltworth.com/	More Than Golden: California Quilting Firsts	In-person and Zoom
May	No meeting		See you at the MPQG Quilt Show	Quilts by the Bay May 3, 4 & 5, 2024	

MPQG 2024 Quilt Show Quilts by the Bay

May 3, 4 & 5, 2024

Coinciding with Good Old Days (on Saturday and Sunday)

Chautauqua Hall at 16th & Central in Pacific Grove

T's time to gear up for our annual quilt show, as another beautiful show is just around the corner! We can't wait to see what you're working on!! Entry forms are on the website and on pages 12 and 13 of this newsletter. The entry and judging forms are now writable so you can type in your information before printing! You can also print first and fill in by hand if you prefer. Links to the fillable forms are at the bottom of the form pages at the end of this newsletter.

- March 4th is the last day to submit your entry forms.
- Mail the forms to: Colleen Johnson, 1580 La Honda Ct, Seaside CA 93955 before the deadline or give them to Colleen at the in person quilt guild meeting on **March 4, 2024**.
- Nou may enter up to five (5) quilts **plus** the Alphabet Soup Challenge quilts and Friendship Group challenge quilts, but no more than three (3) challenge quilts total. Fill out an Entry Form for each quilt.
- You may enter up to three (3) quilts to be judged that have been finished in the last three years (this includes challenge quilts). There is a **\$10 per quilt fee** for judging.
- A 4" x 6" photo must be attached to each entry.

We have a terrific crew of Committee Chairs! Thank you to our latest volunteer, *Noreen Nance* and to all of you chairs. Our volunteer coordinator will begin signups at the March 4th meeting. We know you'll want to volunteer because it's so darn fun and, if you have entered one or more quilts, our expectation is that you will volunteer for two slots. The show is successful for two simple reasons: many wonderful quilts and many hard working volunteers.



Our first *Quilt Show Chair* meeting is scheduled for **Thursday**, **January 25th. 2024 at 4:00 PM via Zoom**. To read all the judging definition details from *Debbie Biller*, Chair of the Judging Committee, please scroll down to page 14.

Joan Costello and Nina Ashton Quilt Show Co-Chairs beachbreak1250@gmail.com nina@doodlearts.com

Our Sponsors




Shop FIRST at our advertisers.

They can't live without our support and we sure can't live without them!

When shopping at the following businesses, please thank them for supporting our guild.













Nottingham Ranch Quilting

Longarm Quilting Services

Heather Clifton

(530) 559-2319 nottinghamranchquilting@gmail.com 35 Asoleado Drive Carmel Valley, CA



www.nottinghamranchquilting.com Instagram.com/nottingham_ranch_quilts

MPQG Friendship Groups

F riendship Groups are small groups of quilters who meet regularly to enjoy quilting charting and the to enjoy quilting, chatting, and sharing in a small group setting.

Are you interested in being part of a small group? Check the roster below for an opportunity that might fit into your schedule and fit your interests. If it doesn't say otherwise, the group is open to new members.

ZOOM groups have worked out well. No need to make reservations, no obligation, just a nice quilty visit. Always open to new quilters. See below for Friendship Groups on ZOOM.

For information about joining a specific group, please contact the member listed below. For general information regarding Friendship

Groups or for help starting a Group, please contact, Marjorie Longo, 831-624-8649 or frummll@gmail.com.



Marjorie Longo – Friendship Group Coordinator

Carmel - Out of the Box Quilters

Meets the 2nd and 4th Thursdays 1:00 - 4:00 PM

Marjorie Longo's house, 831-624-8649

frummll@gmail.com

All levels meet to sew, discuss, and create.

Carmel Valley – Cut-Ups

Meets the 1st Thursday

12-4 PM, St. Dunstan's Church

Liz Rondelle, 831-620-2512, bukavugirl@aol.com

All levels meet to sew, share, mini demos, group challenges, and charity quilts. Large work tables available. Bring your lunch at noon or drop in anytime.

Monterey - Material Girls

Meets 3rd Friday – 12 - 3 PM

Donna Appleget's house, 831-324-4316

jaappleget@aol.com

All levels meet to share ideas and skills for quilt making. Bring your lunch. Group is currently full.

Carmel – Stitch and Dine

Meets the 2nd Tuesday

3:00 - 6:30 PM

Gudny Campbell, 831-372-6369

Sewing and dinner.

Group is currently full.

Monterey - Tea Timers

Meets the 2nd and 4th Wednesdays

11:30 AM to 2:30 PM

Donna Appleget's house, 831-324-4316

All levels meet to do handwork and share.

Bring your lunch.

Off Hwy 68 - No Strings Attached

Meets the 2nd and 4th **Tuesday**

3:30 PM at Chamisal Bistro

Cec Larsen, 831-235-0456

Enjoy libations as you do a little hand work and share your

quilting thoughts.

Group is currently full.

Off Hwy 68 – Block Party

Meets 3rd Thursday

5:00 PM at Chamisal Bistro

Cec Larsen, vavalarsen@gmail.com

Heather Clifton, heatherclifton@gmail.com

All levels meet for discussion, small block of the month

style projects, and community quilts.

Everywhere - Beyond Borders

Meets the 2nd **Tuesday**

1:00 PM, Pacific Time

Dru Hammond, 831-241-1411

druhammond@aol.com

All levels from near and far meet to sew, share, and visit with old and new friends on **ZOOM**.

Everywhere – *Moonlight Zoomers*

Meets the 4th Thursday

4:30 PM., Pacific Time or 7:30 PM EDT

Elizabeth McInnis, 831-756-8001

All levels from near and far, are welcome after hours to sew, share, and visit with friends, both old and new, on **ZOOM.** Call for Zoom link.

Seaside - Hanging Out at Joan's

Meets the 3rd Tuesday

3:30 PM at Joan Costello's house, 831-247-1907

beachbreak1250@gmail.com

Gather to chat, share our work, collaborate, and eat plant-based dinners.

2023-2024 Board of Directors

Officers	Coordinators
President – Joan Costello	Activities – Laura Lawrence
Vice President – Kathrin Brown	Communications – Christi Sutphen
Secretary – Janet Taillon	Community Outreach – Carole Brower
Treasurer – Nina Ashton	Membership – Karen Shaffer
https://www.mpqg.org/_files/ugd/ 3c7d86_a457501c162b47e494921ca97fa65e14.pdf	Programs – Christine Beach & Susan Stoney

Your Board is here to serve you, we cherish your input. If you have any suggestions, comments or interest in volunteering, please contact the appropriate board member. Board meetings are open to all members, please contact Christi Sutphen (christi@sutphenstudio.com) if you want the Zoom link.

Editor's Row

Remember the sweet little Valentine's Day cards we used to exchange with everyone in class in elementary school? Well, with Valentine's Day coming up I wanted to send this virtual card to show appreciation to all the amazing women who make our Monterey Peninsula Quilters Guild the vigorous and vital organization that it is.

You probably know many of their names and faces, but you may not be fully aware of the level of organization our guild has or truly appreciate how much work goes on behind the scenes to keep our guild running so well.

In addition to the four Officers and five
Coordinators listed in the Board of Directors table
above, there are a whole bunch of Committee
Coordinators for: Annual Fundraiser (Winter Social)
Barbara Boyer, Community Quilts Fatima Dias,
Facilities Joy Colangelo, Fair Liaison Susan
Michelson, Friendship Groups Marjorie Longo,
Garage Sale Fall 2024 Christie Sutphen, Greeters
Regina Moore, Library Lisa Maddalena, Newsletter
Carmay Knowles, Photographer Susan Michelson,
Proofreaders Elizabeth Hull, Jeanne Mills, and

Claudia Sammis, UFO Project Laura Lawrence, Website Barbara Boyer, and Workshops Chris Beach and Susan Stoney. There are also a few Special Positions: Quilt Show, Joan Costello and Nina **Ashton** this year, and the currently open positions of Online Auction, Challenge Quilt 2024, and Opportunity Quilt 2024. You might notice that some folks are doing double duty, but there are also women who work behind the scenes and just help out without a shout. Sometimes they might write a newsletter item, like Liz Rondelle and Marcia Givvin who are instrumental to our community quilts, or help out in other ways, like Giselle Young who posts the newsletter. We couldn't function without them and others too numerous to name here!

And then, there are all of you, the members of MPQG, without whom the whole organization would not function or exist, community quilts would not get made and shared, and the joy we find in quilting would be diminished.

Happy Valentine's Day to you! Celebrate someone you love!

Carmay Knowles - Editor, Pines & Needles

Pines & Needles Newsletter

Pines & Needles is available online at www.mpqg.org. Articles are due on the 16th of the prior month. Please email items to the editor, Carmay Knowles, carmay@comcast.net
The subject line should read as follows: MPQG Month: Title/Info; for example: MPQG December: Winter Social. The Pines & Needles newsletter editor reserves the right to edit all submissions for content, length, or otherwise for publication.

Member Advertising Rates per Issue: Business Card \$5.00; 1/4 page ad \$10.00; 1/2 page ad \$18.50; and

full page ad \$30.00. Annual rates are available. Advertisers should be quilting-related businesses.

Privacy Policy

Any contact information provided in this newsletter, whether phone number, email, address or otherwise, is for the convenience and use of MPQG members, our advertisers and sponsors, and sharing newsletter guilds only. The information may not be used or sold for advertising, spam, commercial or any other purposes without the written approval of the MPQG Board. Thank you for your cooperation.

Committee Use Only:	
Preview #	Category # if to be judged

2024 Entry Form

MONTEREY PENINSULA QUILTERS GUILD QUILT SHOW May 3,4 and 5, 2024

Staple your photo HERE (It will cover some of the print below)

WRITE on the back of the photo: submitter's name, quilt name, quilt size

Entry Requirements:

- This entry must not have been displayed at a previous MPQG quilt show.
- Please enter as soon as possible. The deadline to return entry forms and pay judging fee is March 4, 2024
- Each entry form must be accompanied by a 4X6 photo of the quilt printed on glossy paper.
- Mail the forms to: Colleen Johnson, 1580 La Honda Ct, Seaside CA 93955 before the deadline or give them to Colleen at a quilt guild meeting on or before March 4, 2024
- If you have questions about the forms, call Colleen at 831-999-0444.
- No more than 5 quilts per member can be entered in the show (plus UP T0 THREE 2023 MPQG challenge quilts). YOU MUST FILL OUT A SEPARATE FORM FOR EACH ENTRY.
- The Quilt Show Committee will send a letter of acceptance and instructions once all of the entries have been processed.

Member Name:	*Junior under 18		
Mailing Address:	City:	Zip:	
Phone: (H) (C)	Email:		
Title of Entry:			
Maker:	Owner:		
Quilted by:		· · · · · · · · · · · · · · · · · · ·	
Design Source (be specific):	Year Co	mpleted	
Story (any comment of interest to visitors in 75 words or	less).		
Is this entry to be judged?	YESNO If YES,	complete Judging Form.	
Is this entry a 2023 MPQG Challenge Quilt?	YESNo		
Is this entry for sale? (if so, attach written permission)	YESNO If YES	enter sale price \$	
Quilt Size (in inches): Width	_ Height		
Note: Although every protection is taken to safeguard yo Please make sure your entry is covered under your home	. ~	ovide property insurance.	
Signature			

^{*}Junior under 16 does not need to be a member of the guild.

Preview #	Category Number:	Fee Paid: Cash / Check #	

MPQG Judging Application 2024

Name:	Signature
Phone: (H)	Signature (C) Email:
Title of Entry:	
Information: Debbie Bill Entry Requirements:	er (831-595-2641) or email: mty_monk@yahoo.com
	total of 3 items to be judged including challenge quilts.
• All entries must have been	completed within the past three years.
• Maker of entry must be a	nember of the MPQG as of March 4, 2024
• Quilt entries must have 3	ayers and be hand quilted or machine quilted or tied.
• Entry must not have been	displayed in a MPQG Quilt Show in the past.
• A judging fee of \$10.00 pe	r quilt must accompany entry, submitted no later than March 4, 2024
• PLEASE NOTE: Definition Judging Application.	is for quilts that may be included in each category are listed on page 2 of th
Please List Specific Design	n Source: Non-original source
Original	Book/PatternOther
Class/Workshop	Other
Traditional Quilts, Hand-Quilts. 1 Hand-Quilts. 2 Hand-quilts. Traditional Quilts, Macl. 3 Machine-Quilts. 4 Machine-Quilted b. 5 "Top by One. 6 "Top by One. Special Quilt Technique. 7 Special Quilt.	uilted, Large, Traditional - Perimeter: 240" OR MORE uilted, Small, Traditional - Perimeter: less than 240" / Another" (Note: name of quilter must be included on entry form) e, Quilted by Another," Large - Perimeter: 240" OR MORE e, Quilted by Another," Small - Perimeter: LESS THAN 240"
11 Modern Qui 12 Modern Qui Art Quilts, Original Art 13 Art Quilt, Onto Art Quilt, Onto Original 15 Art Quilt, Non-Original	It, Large - Total perimeter 120" OR MORE It, Small - Total perimeter LESS THAN 120" Original Art, Large - Total perimeter 120" OR MORE Original Art, Small - Total perimeter LESS THAN 120" Source ION-Original Art, Large - Total perimeter 120" OR MORE ION-Original Art, Small - Total perimeter LESS THAN 120"

Ribbons: First, second, and third place and honorable mention MAY be awarded at the discretion of the judge; Best of Show -1; Judge's Choice -1 ribbon per judge; Youth Awards - as appropriate

Link to fillable **Judging Application**:

https://www.mpqg.org/_files/ugd/9626a8_f2046624afaf4b71a7b68576cbfd4772.pdf

Definitions for Quilt Judging Categories

Traditional Quilts: Based on a traditional design, pieced and/or appliquéd; includes English paper piecing and foundation piecing (on paper or fabric). Hand-quilted quilts *MUST* be **entirely** hand-quilted

Top by One, Quilted by Another: The quilt top has been completed by one person, and the quilting was done by someone else. A kit quilt quilted by someone other than the maker of the quilt top is not eligible for judging.

Special Quilt Techniques: Includes construction methods such as fusing and digital printing, surface design techniques and embellishments such as thread painting, beading, crystals, embroidery, and painting, or a mixture of hand and machine quilting; includes tied quilts, as well as any quilt that does not obviously fit into any other category

Group Quilt: A quilt with a top which has been completed by two or more persons.

Kit Quilt: A quilt made by using, and perhaps altering somewhat, a kit which includes the pattern and pre-selected fabric, thereby collaborating with the author of the pattern and the maker of the kit. The quilt shall otherwise be entirely completed by the maker, including the quilting. A kit quilt not quilted by the maker of the quilt top is not eligible for judging. A kit quilt will not be eligible for Best of Show.

Modern Quilts: Usually functional, simplistic and minimalist, often with bold colors and prints, high contrast, asymmetric design, improvisational piecing, expansive negative space and alternate grid work

Art Quilts, Original: COMPLETELY original design meant to be hung as a work of art. Any source material must be the original work of the maker, *including photos*.

Art Quilts, Non-Original Source: An original design meant to be hung as a work of art, with the source material (such as photos) <u>not</u> original to the maker. Maker must have written permission from the copyright holder of the source material, where applicable.

PLEASE NOTE:

- 1. A quilt might seem to fit in several categories, but please choose the category you believe best fits your quilt.
- 2. The Preview Committee will also be assessing the photo for appropriate category and may call you concerning the chosen category if a question arises.

